

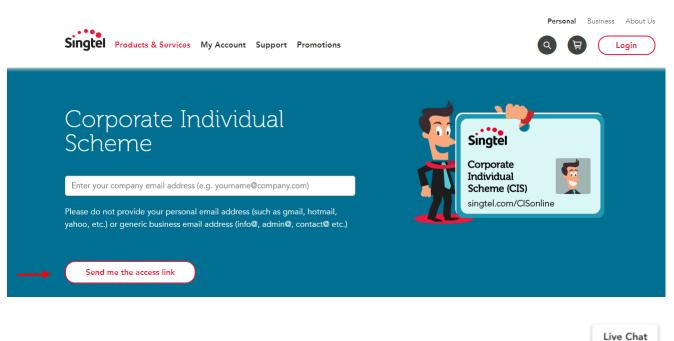
Overview



Step 1: Access Online CIS Shop

Visit Online CIS Shop at <u>https://www.singtel.com/CISonline</u>. Key in your company email address and click on **"Send me the access link"**.

Note: If you do not have a company email address, speak to our chat agents (9am to 11pm daily), or call 1609 (9am to 9pm, excluding Public Holidays).



Step 2:

Check your company email inbox

If you receive the message below, you are eligible to purchase online.

If you receive the message below, please speak with our online chat agents to complete your CIS transaction.

Success! An email with an access link has been sent to test@company.com. Please click on the access link to start shopping. If you did not receive this email, let us send you another one. Oops! We're unable to validate your company email. Please check that the correct email address has been entered. Alternatively, please contact our agents (9am – 11pm daily).

Step 3:

Click on email link

Check your company email inbox and click on **"Access Online CIS Shop now"**. Kindly check your junk mailbox if you do not receive any email.

If you have difficulty accessing the link on your office laptop, forward it to your personal email so that you can access the link from your personal laptop or mobile device.



Dear Customer

Exciting CIS mobile deals await you! Simply click on the Access Link below to start shopping.

Access Online CIS Shop now

This is a computer-generated email. Please do not reply.

Step 4: Choose a plan

Prices displayed and promotions are subjected to changes at point of sign-up.

Select a Postpaid Plan Enjoy better value with our all-new Mobile Plans that is bundled with premium Singtel WiFi service, extra talktime and more SMSes!

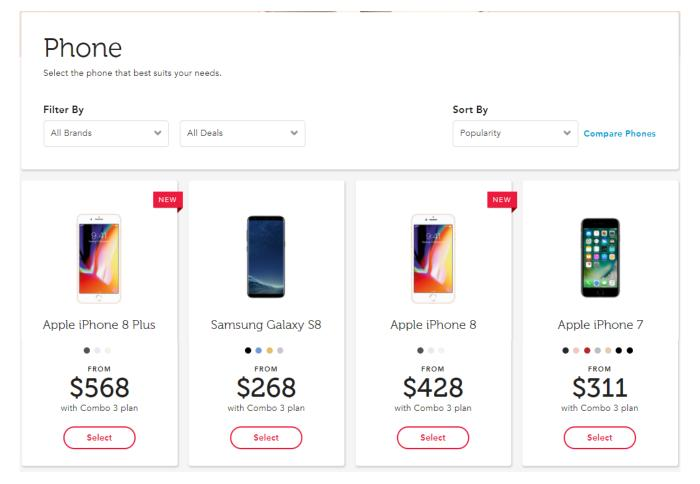
Combo F Enjoy better value with ou our all-new Mobile Plans	Plans Ir all-new Mobile Plans. Enjoy better value with	
Combo 1	 100 MB Data 100 mins Talktime + 500 SMS 	\$22.32 Monthly
Combo 2	 2 GB Data + 2 GB Singtel WiFi 200 mins Talktime + 1000 SMS 	\$34.31 Monthly
Combo 3	 3 GB Data + 2 GB Singtel WiFi Unlimited Talktime* + Unlimited SMS* 	\$51.68 Monthly
recommended Combo 6	 6 GB Data + 2 GB Singtel WiFi Unlimited Talktime* + Unlimited SMS* Promotion:** \$20/mth roaming benefits 	\$71.93 Monthly
Combo 12	 12 GB Data + 2 GB Singtel WiFi Unlimited Talktime* + Unlimited SMS* \$500 yearly handset upgrade voucher Promotion:** \$35/mth roaming benefits 	\$179.93 Monthly

* Unlimited calls are capped at 10,000 local minutes, unlimited SMS/MMS is capped at 10,000. Excess charges apply thereafter. To ensure that the activities of some users do not impair the ability of Customers to have access to reliable services, this service is conditional on fair usage by Customers.

**For more detail, click here.

Step 5: Choose a phone, desired colour and capacity

Prices displayed are subject to changes at the point of sign-up.



For new sign-ups & port-in lines:

- 1. Choose your preferred model, colour and capacity (if applicable).
- 2. For new sign-ups, click <u>here</u>.
- 3. For port-in lines, click <u>here</u>.

If you are an existing Singtel mobile customer:

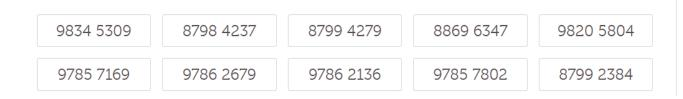
- 1. Choose your preferred model, colour and capacity (if applicable).
- 2. For re-contracting customers, login with your OnePass ID.
- 3. Click <u>here</u> for further steps.

Step 6: Choose a new number – valid for new sign-ups

Choose your mobile number

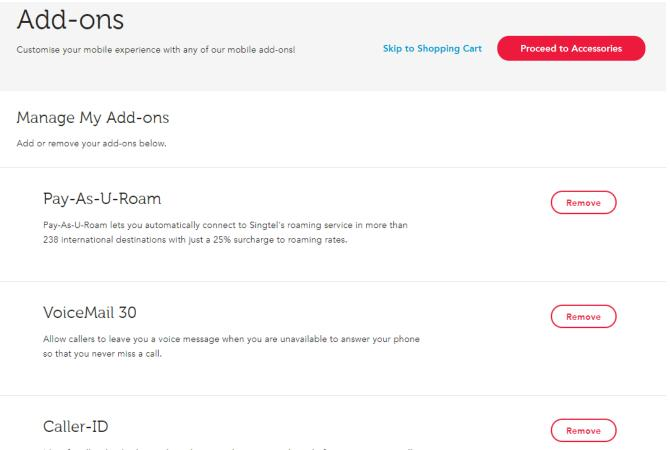
I want to apply for a new mobile line with a new number.

Please select your new mobile number.



Step 7: Choose add-ons (if applicable) and click on "Proceed to Accessories"

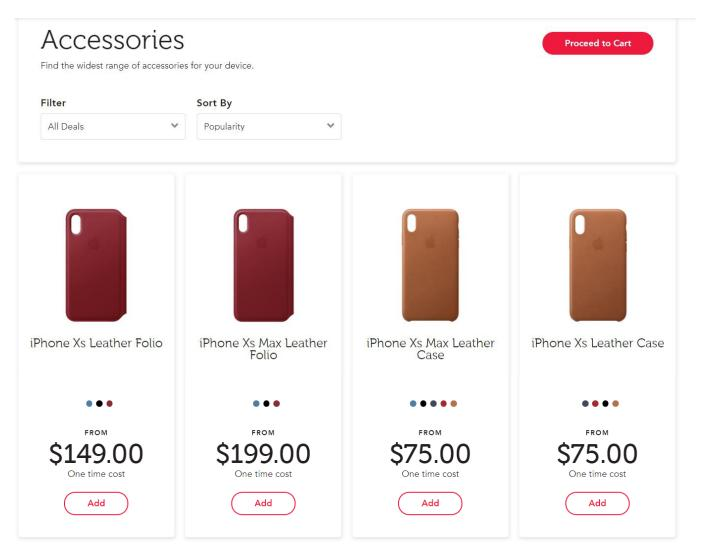
Alternatively, you may skip straight to Shopping Cart.



Identify callers by displaying their phone number on your phone before you answer a call.

Step 8:

Choose accessories (if applicable) and click on "Proceed to Cart"



Step 9: Review shopping cart and click on "Checkout"

Se review your Shopping (u missed out anything? Please confirm the de seed.		ng Cart Empty Shoppin	g Cart Checko	ut
In Your Cart	Addition to First Bill 🧕	Monthly Fee 🛛 🧿	Upfront Fee 🧧	
Singtel Mobile				\sim
Device Change				
iPhone X 64GB, Silver			\$878.00	
Plan Change				
Combo 3	\$0.00	\$68.89	\$0.00	
SIM Card				

Step 10: Login with your OnePass ID

If you do not have a OnePass ID, please register for one to manage all your services on My Account and My Singtel app. Alternatively, you can checkout as a guest.

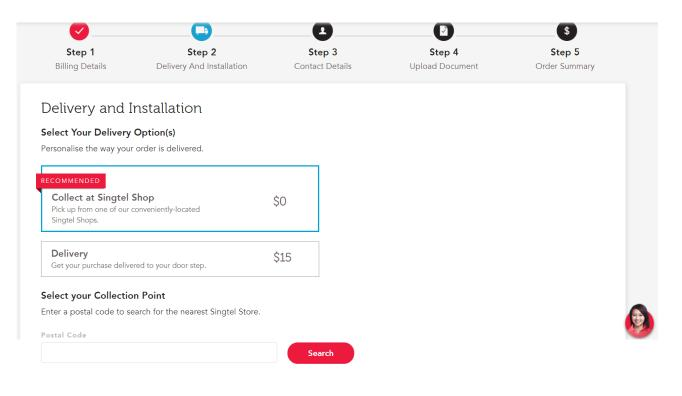
Log In with OnePass **Guest Checkout** Don't have a Singtel OnePass account? Please checkout below. Singtel OnePass ID Number s ~ ID Type Password Select ~ Email Forgot password? Log in Register Step 11: Select billing details

Step 1	Step 2	Step 3	Step 4	Step 5	
Billing Details	Delivery And Installation	Contact Details	Upload Document	Order Summary	
Billing Details					
-	ddress below.				
Billing Ad	dress	Contact Address as my new Billing Address			
dd New Billing Address					
	Step 1 Billing Details illing Details ease select your billing a Control of the select Account Number Billing Ad	Step 1 Step 2 Billing Details Delivery And Installation illing Details ease select your billing address below.	Step 1 Step 2 Step 3 Billing Details Delivery And Installation Contact Details cases select your billing address below. Image: Contact Address as my new Billing Address Account Number: Billing Address Billing Address Step 1	Step 1 Step 2 Step 3 Step 4 Billing Details Delivery And Installation Contact Details Upload Document	Step 1 Itiling Details Step 2 Delivery And Installation Step 3 Contact Details Step 4 Upload Document Step 5 Order Summary Silling Details aease select your billing address below.

Step 12: Select delivery option

Prices displayed are subject to changes at the point of sign-up. Collection at POPStation is only available for re-contracting customers.

To collect your phone at a Singtel Shop, enter a postal code and select your preferred collection date and time.



Select Your Date And Time

Please select your preferred date and time for your collection.

Wed October 03	Thu October 04	Fri October 05	Sat October 06	Sun October 07	Mon October 08	Tue October 09
	Morning 1 Available Appointments	Morning 1 Available Appointments	Morning 1 Available Appointments	Morning 1 Available Appointments	Morning 1 Available Appointments	Morning Available Appointments
	Afternoon 1 Available Appointments	Afternoon 4 Available Appointments	Afternoon 4 Available Appointments	Afternoon 4 Available Appointments	Afternoon 4 Available Appointments	Afternoon 4 Available Appointments
		Evening Available Appointments	Evening Available Appointments	Evening 3 Available Appointments	Evening 3 Available Appointments	Evening 3 Available Appointments

Continue

Access Online CIS Shop	New line sign-up	Port-in	Re-contract	Document upload
---------------------------	---------------------	---------	-------------	--------------------

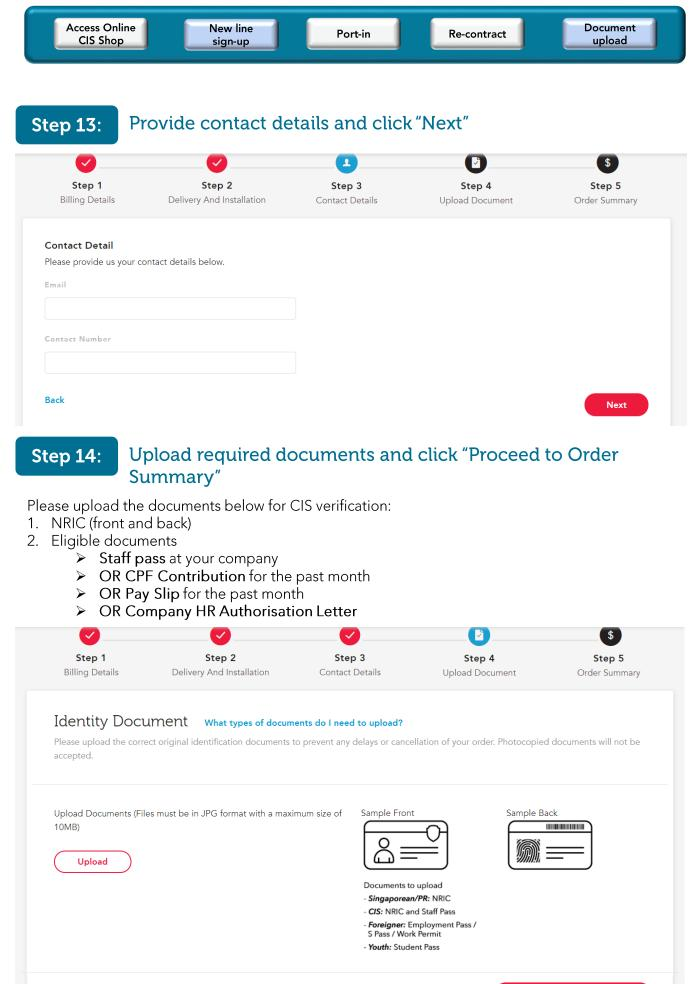
Prices displayed are subject to changes at the point of sign-up. To deliver your phone, enter or select your delivery address, date and time.

~				5
Step 1	Step 2	Step 3	Step 4	Step 5
Billing Details	Delivery And Installation	Contact Details	Upload Document	Order Summary
Delivery and I	Installation			
Select Your Delivery	•			
Personalise the way you	r order is delivered.			
RECOMMENDED				
Collect at Singtel Pick up from one of our		\$0		
Singtel Shops.	conveniently-located			
Delivery Get your purchase delive	ered to your door step.	\$15		
Select your delivery	mode			
Delivery		A (a		
Get your purchase delive	ered to your door step.	\$15		
elect your delivery				
Please select a delivery a	address below. Alternatively, please	e enter a new address.		
Deliver my items to (Account No: billing address	o Home Account Deliv	er my items to Contact Ad	dress	
-				

Select Your Date and Time

Please select a preferred date and time for delivery.

		0	ctober 2	018		•	9:00AM - 12:00PM
Sun	Mon	Tue	Wed	Thu	Eri	Sat	
	1	2		4		6	2:00PM - 5:00PM
	8	9	10	11	12	13	6:00PM - 9:00PM
14	15	16	17	18	19		
21	22	23	24	25	26	27	
	29		31				



Proceed to Order Summary

Step 15: Review order, accept T&Cs and click on "Confirm Order"

Please check that all details are correct and click "Confirm order".



Input your payment details. Please check your email for payment confirmation details.

Step 6:

Choose to port in your existing number to Singtel

I want to apply for a new mobile line and port in my existing number to Singtel.

Please enter your existing non-Singtel mobile number.

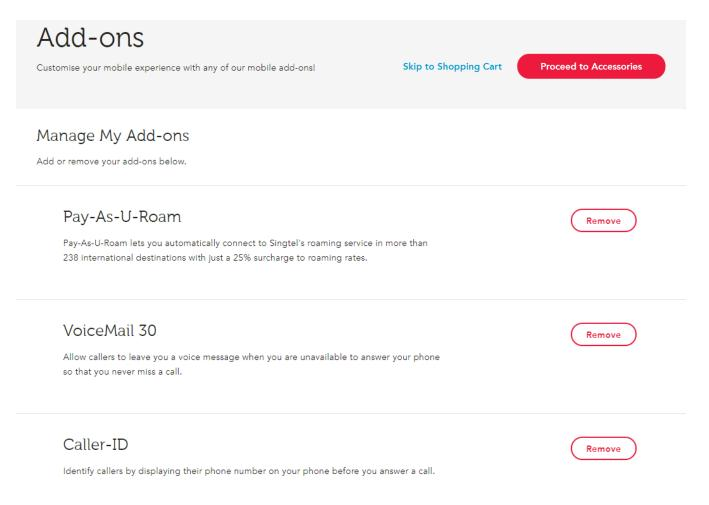
Other Number	
	Confirm

Please make sure that the number you have entered is registered under your NRIC/FIN. By proceeding with this service number port-in, you will be liable for any outstanding contract terms with your current service provider.

Port-in Terms and Conditions

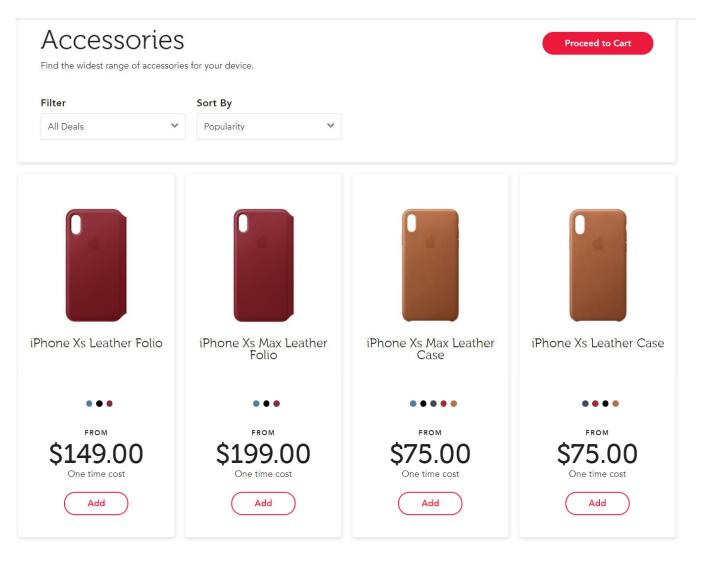
Step 7: Choose add-ons (if applicable) and click on "Proceed to Accessories"

Alternatively, you may skip straight to Shopping Cart.



Step 8:

Choose accessories (if applicable) and click on "Proceed to Cart"



Step 9: Review shopping cart and click on "Checkout"

u	Shopping Cart				
	e review your Shopping missed out anything? Please confirm the d aed.		g Cart Empty Shoppin	g Cart Checkout	
	In Your Cart	Addition to First Bill 🧿	Monthly Fee 🛛 🧿	Upfront Fee 🛛 🤊	
	Singtel Mobile				^
	Device Change IPhone X 64GB, Silver			\$878.00	
	Plan Change Combo 3	\$0.00	\$68.89	\$0.00	
	SIM Card 3IN1	\$0.00	\$0.00	\$0.00	

Step 10: Login with your OnePass ID

If you do not have a OnePass ID, please register for one to manage all your services on My Account and My Singtel app. Alternatively, you can checkout as a guest.

Log In with OnePass Guest Checkout Singtel OnePass Don't have a Singtel OnePass account? Please checkout below. Singtel OnePass ID Number Email / Mobile number ID Type Password Select Forgot password? Email Log in Register

Step 11: Provide your personal information and upload required documents

Please upload the documents below for CIS verification:

- 1. NRIC (front and back)
- 2. Eligible documents
 - Staff pass at your company
 - > OR CPF Contribution for the past month
 - > OR Pay Slip for the past month
 - > OR Company HR Authorisation Letter

Identity Document What types of documents do I need to upload?

Please upload the correct original identification documents to prevent any delays or cancellation of your order. Photocopied documents will not be accepted.

Upload Documents (Files must be in JPG format with a maximum size of 10MB)

Upload	

Sample Front



Documents to upload

- Singaporean/PR: NRIC
- CIS: NRIC and Staff Pass

 Foreigner: Employment Pass / S Pass / Work Permit

- Youth: Student Pass

Sample Back



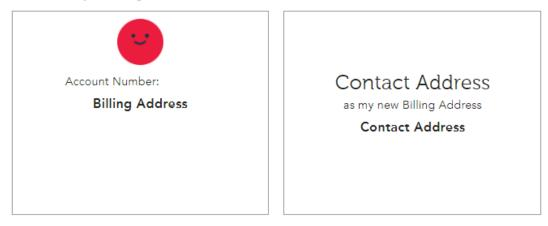


Step 12: Select billing details and delivery option

Prices displayed are subject to changes at the point of sign-up. Collection at POPStation is only available for re-contracting customers.

Billing Details

Please select your billing address below.



Add New Billing Address

Delivery and Installation

Select Your Delivery Option(s)

Personalise the way your order is delivered.

Delivery Get your purchase delivered to your door step.	\$15
---	------

Select your delivery mode

Delivery Get your purchase delivered to your door step.	\$15
---	------

Select your delivery address

Please select a delivery address below. Alternatively, please enter a new address.

Deliver my items to Home Account (Account No:) billing address

Access Online CIS Shop	New line sign-up	Port-in	Re-contract	Document upload

Step 13: Select preferred delivery date and time

Select Your Date and Time

Please select a preferred date and time for delivery.

		Dec	cember 2	017		•
Sun	Mon	Tue	Wed	Thu	Eri	Sat
						9
			13			16
	18	19	20	21		23

Step 14:

Provide contact details and click "Proceed to Order Summary"

lease provide us your contact deta	ils below.		
mail			
ontact Number			

Access Online CIS Shop	New line sign-up	Port-in	Re-contract	Document upload

Step 15: Review order, accept T&Cs and click on "Confirm Order"

Please check that all details are correct and click "Confirm order".



Input your payment details. Please check your email for payment confirmation details.



Step 6: Login with your OnePass ID

Login	×	(
Log In with Or	nePass	
Singtel OnePass		
Email / Mobile number		
Password		
Log in	Forgot password?	

Step 7:

Choose the service number you wish to re-contract

I want to recontract my existing Singtel mobile line.

Please see the details of your current mobile plan below.

Singtel Mobile

Combo 3 Plan Talktime: 300 mins Local SMS/MMS: 1200 Data: 3 GB Local Data , 2 GB Singtel Wifi Data, Add on: Mobile STD Call,Mobile BudgetCall 013,Mobile IDD 001 Call,4G VAS,ReadyRoam 1GB 30 Days 9 Destinations ,SingTel WiFi,AutoRoam,Voicemail,Caller ID,4G ClearVoice



Access Online CIS Shop sign	Port-in	Re-contract	Document upload
--------------------------------	---------	-------------	--------------------

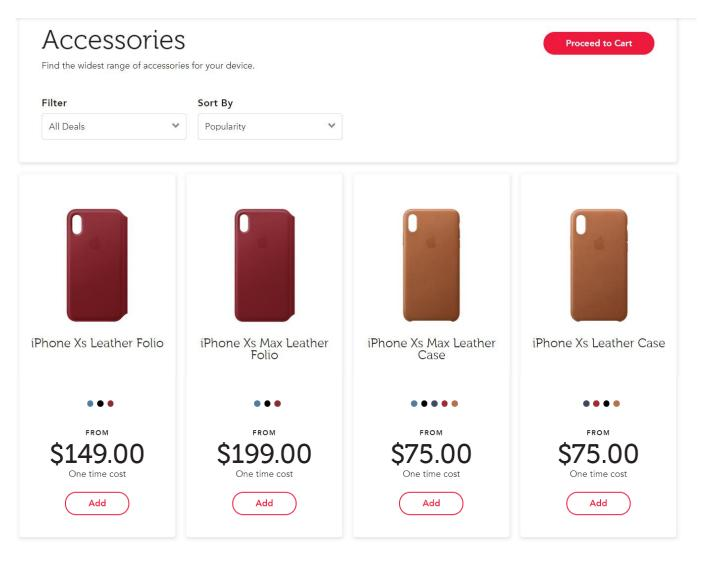
Step 8: Choose add-ons (if applicable) and click on "Proceed to Accessories"

Alternatively, you may skip straight to Shopping Cart.

Add-ons Customise your mobile experience with any of our mobile add-ons!	Skip to Shopping Cart	Proceed to Accessories
Manage My Add-ons Add or remove your add-ons below.		
Pay-As-U-Roam Pay-As-U-Roam lets you automatically connect to Singtel's roaming serv 238 international destinations with just a 25% surcharge to roaming rate		Remove
VoiceMail 30 Allow callers to leave you a voice message when you are unavailable to so that you never miss a call.	answer your phone	Remove
Caller-ID Identify callers by displaying their phone number on your phone before	you answer a call.	Remove

Step 9:

Choose accessories (if applicable) and click on "Proceed to Cart"



Step 10: Review shopping cart and click on "Checkout"

Se review your Shopping (u missed out anything? Please confirm the de seed.		ng Cart Empty Shoppin	g Cart Checko	ut
In Your Cart	Addition to First Bill 🧕	Monthly Fee 🛛 🧿	Upfront Fee 🧧	
Singtel Mobile				\sim
Device Change				
iPhone X 64GB, Silver			\$878.00	
Plan Change				
Combo 3	\$0.00	\$68.89	\$0.00	
SIM Card				

Step 11: Provide your personal information and upload required documents

Please upload the eligible documents for CIS verification:

- Staff pass at your company
- > OR CPF Contribution for the past month
- OR Pay Slip for the past month
- OR Company HR Authorisation Letter

Identity Document What types of documents do I need to upload?

Please upload the correct original identification documents to prevent any delays or cancellation of your order. Photocopied documents will not be accepted.

Upload Documents (Files must be in JPG format with a maximum size of 10MB)

Upload	

Sample Front



Documents to upload

- Singaporean/PR: NRIC
- CIS: NRIC and Staff Pass
- Foreigner: Employment Pass / S Pass / Work Permit
- Youth: Student Pass
- Step 12: Select billing details and delivery option

Prices displayed and delivery options are subject to changes at the point of sign-up.

Billing Details

Please select your billing address below.

•	
Account Number:	Contact Address
Billing Address	as my new Billing Address
	Contact Address

Sample Back



Delivery and Installation

Select Your Delivery Option(s)

Personalise the way your order is delivered.

Delivery Get your purchase delivered to your door step.	\$15
Collect at POPStation Pick up from your preferred POPStation. Enjoy free POPStation collection for a limited time basis.	\$0

Select your delivery mode

Delivery Get your purchase delivered to your door step.	\$15
---	------

Select your delivery address

Please select a delivery address below. Alternatively, please enter a new address.

Deliver my items to Home Account (Account No:) billing address Deliver my items to Contact Address

Add New Delivery Address

Access Online CIS Shop	New line sign-up	Port-in	Re-contract	Document upload

Step 13: Select preferred delivery date and time

Select Your Date and Time

Please select a preferred date and time for delivery.

		Dec	cember 2	017		•
Sun	Mon	Tue	Wed	Thu	Eri	Sat
						9
			13			16
	18	19	20	21		23

Step 14:

Provide contact details and click "Proceed to Order Summary"

Contact Detail Please provide us your contact detail	s below.		
mail			
Contact Number			

Access Online CIS Shop	New line sign-up	Port-in	Re-contract	Document upload

Step 15: Review order, accept T&Cs and click on "Confirm Order"

Please check that all details are correct and click "Confirm order".



Input your payment details. Please check your email for payment confirmation details.